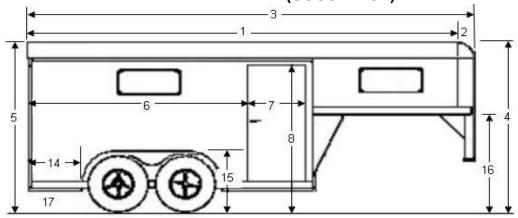

## COVERCRAFT


## DIMENSION SHEET - CARGO / HORSE TRAILER (GOOSENECK)



- 1 Distance from rear of trailer to seam
- 2 Distance from seam to front of trailer
- 3 Overall length, front to rear
- 4 Ground to top of roof at front
- 5 Ground to top of oof at rear
- 6 Distance from rear of trailer to door
- 7 Door width (note which side of trailer)
- 8 Ground to top of door
- **9** Distance from seam on one side, around the front to the seam on the other side.
- 10 Width of body, NOT including the fenders
- **11** Width of body at front, if trailer is style # 3 (at right)
- 12 Overall width, including fenders
- 13 If sty'e #3, height to top at front from ground
- **14** Rear of trailer to beginning of fender
- 15 Height to top of fender from ground
- 16 Height to "neck" from ground
- 17 Ground clearance

## from ground \_\_\_\_\_ Top Vio





Top Views of Different Styles
Check the style that
corresponds to this trailer.

(front)

(front)

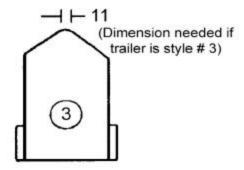
TOP VIEW

12

REAR VIEW

NOTE: All measurements, except # 9, are taken on a straight horizontal

or vertical line, NOT a curve or slant.



## **Trailer Information**

Does the trailer have an AC?

If yes, give measurements from rear of trailer to AC

Year Style (at right)

Make

Model \_\_\_\_

Name \_\_\_\_\_Daytime Phone \_\_\_\_\_

Date of order